Fire Risk Assessment Powell Place





Flats 1-6, 7-12 & 13-18 Powell Place.

Great Bridge

Tipton,

DY4 7DU.

Date Completed: 18/06/2024. **Review Period:** 3 years.

Officer: A Jones Fire Risk Assessor.

Checked By: J Blewitt Team Lead Fire Safety & Facilities.

Current Risk Rating = Tolerable



Subsequent reviews.

Review date	Officer	<u>Comments</u>

Contents

Section 0	Introduction	
Section 1	Significant Findings (executive summary)	
Section 2	People at Significant Risk of Fire	
Section 3	Contact Details	
Section 4	Description of Premises	
Section 5	Building Plan	
Section 6	External Envelope	
Section 7	Means of Escape from Fire	
Section 8	Fire Detection and Alarm Systems	
Section 9	Emergency Lighting	
Section 10	Compartmentation	
Section 11	Fire Fighting Equipment	
Section 12	Fire Signage	
Section 13	Employee Training	
Section 14	Sources of Ignition	
Section 15	Waste Control	
Section 16	Control and Supervision of Contractors and Visitors	
Section 17	Arson Prevention	
Section 18	Storage Arrangements	
Section 19	Additional Control Measures; Fire Risk Assessment – Level 2 Action Plan	
Appendix 1	Significant Hazards on Site and Information to be provided for the Fire Service Risk Rating of Block	

O

Introduction

The Regulatory Reform (Fire Safety) Order 2005 (RR(FS)O) places a legal duty on landlords to complete a fire risk assessment (FRA). Specifically, RR(FS)O article 9. — (1)

"The responsible person must make a suitable and sufficient assessment of the risks to which relevant persons are exposed for the purpose of identifying the general fire precautions he needs to take to comply with the requirements and prohibitions imposed on him by or under this Order".

This fire risk assessment has been written to comply fully with the above legislation which is enforced locally by West Midlands Fire Service. If required, complaints can be made to them by telephone on 0121 380 7500 https://www.wmfs.net/our-services/fireelectronically on safety/#reportfiresafety. In the first instance however, we would be directly grateful if you could contact us via https://www.sandwell.gov.uk/info/200195/contact_the_council/283/feedb ack and complaints or by phone on 0121 569 6000.

The date of the fire risk assessment is on the front page, followed by any subsequent reviews. A recurring time frame is not set in legislation, but the Council will as a minimum review:

- High Risk Residential Buildings annually
- Other Buildings every 3 years

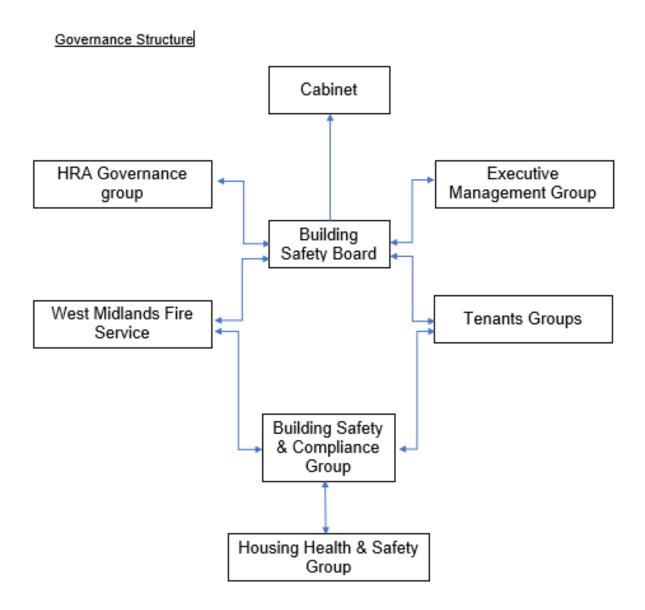
The council has procedures and policies in place that will trigger a review of the fire risk assessment. This then is recorded on the fire risk assessment is not currently suitable and sufficient, then a new fire risk assessment will be undertaken and become the current fire risk assessment. The previous fire risk assessment will be retained in the building safety case for that building.

The following diagrams illustrate those procedures and persons that support the effective planning, organisation, control, monitoring and review of the preventive and protective measures. This information is provided as required under the RR(FS)O.



The above processes and procedures are overseen by the Fire Safety, Manager who reports to the Head of Building Safety.

These managers attend the Building Safety and Compliance Group for scrutiny which is part of the governance structure below.



To summarise the fire risk assessment, in this scenario the RR(FS)O requires the prescribed information to be recorded. The prescribed information is the significant findings of the fire risk assessment and those groups or persons especially at risk from fire. This is recorded here in section 1. Also required to be recorded under article 11, are the fire safety arrangements for the planning, organisation, control, monitoring and review of the preventative and protective measures. The information shown above is part of this requirement.

1

Significant findings

The significant findings (executive summary) of the fire risk assessment include those measures that have been or will be undertaken by the responsible person in order to comply with the RR(FS)O 2005.

Groups of people especially at risk of fire include such people as remote or lone workers, at risk due to layout of the building, visitors and contractors unfamiliar with the building layout as well as those with physical, sensory or mental health issues.

A third requirement that under the order must be recorded is the fire safety arrangements. This is the effective planning, organisation, control, monitoring and review of the preventive and protective measures. These are shown in the introduction.

Significant findings

Include a brief summary of protective and preventative measures where relevant along with any issues found.

The escape strategy is 'Stay Put Unless'. This means in the event of a fire in your flat you should evacuate. If there is a fire elsewhere in the building you should stay put unless you are affected by fire, smoke or you have been advised by the emergency services to leave.

Section number	Section Area	Individual Risk Level
Section 6	External Envelope The exterior of the buildings is predominantly traditional brick, concrete construction with pitched, tiled roof. Individual flat windows are UPVC double glazed units. The rear gardens are protected by fencing, gates and secured by suited padlock. Individual balconies should be cleared of any plastic (non-fire resistant) screening or other material that would support fire growth & development.	Tolerable

Section 7	Means of Escape from Fire The means of escape staircase incorporates a final exit.	Trivial
Section 8	Fire Detection and Alarm Systems Early warning is limited to hard wired or battery smoke alarms within each of the resident's flats.	Trivial
Section 9	Emergency Lighting Emergency lighting is provided in common areas/staircases, this is tested in line with BS5266.	Trivial
Section 10	Compartmentation The building is designed to provide as a minimum 1-hour vertical fire resistance and 1-hour horizontal fire resistance around flats. Doors are 30-minute nominal fire doors, including those in 1-hour rated walls.	Tolerable
Section 11	Fire Fighting Equipment No firefighting provisions are provided within the premise.	Trivial
Section 12	Fire Signage Appropriate signage is in place, no further action required.	Trivial
Section 13	Employee Training All staff receive basic fire safety awareness training.	Trivial
Section 14	Sources of Ignition The fixed electrical installation should be tested every 5 years. The last 5-yearly inspection was carried out on 16/12/2021.	Trivial
Section 15	Waste Control Regular cleaning services take place at the block and regular checks from caretakers help with waste control at the block.	Trivial

Section 16	Control and Supervision of Contractors and Visitors Contractors are controlled centrally, and hot works permits are required where necessary.	Trivial
Section 17	Arson Prevention A door entry system is provided to the premise at the front elevation, the rear entrance is secured by an electronic fob. The door(s) were operating correctly at the time of the assessment. The rear gardens & bin area is secured by padlock and wooden & metal fencing.	Trivial
Section 18	Storage Arrangements Residents should not store fuel or LPG Cylinders in their home or storage facilities.	Tolerable

Risk Level Indicator

The following simple risk level estimator is based on commonly used risk level estimator:

Likelihood of fire	Pote	ntial consequences	of fire
Likelinood of fire	Slight harm	Moderate harm	Extreme harm
Low	Trivial risk	Tolerable risk	Moderate risk
Medium	Tolerable risk	Moderate risk	Substantial risk
High	Moderate risk	Substantial risk	Intolerable risk

Considering the fire prevention measures observed at the time of this risk

assessment, it is considered that the hazard from fire (likelihood of fire) at these premises is: Low \square Medium ⊠ High □ In this context, a definition of the above terms is as follows: Unusually low likelihood of fire because Low of negligible potential sources of ignition. Medium Normal fire hazards (e.g., potential ignition sources) for this type of occupancy, with fire hazards generally subject to appropriate controls (other than minor shortcomings). High Lack of adequate controls applied to one or more significant fire hazards, such as to result in significant increase in likelihood of fire. Considering the nature of the premises and the occupants, as well as the

fire risk assessment, it is considered that the consequences for life safety in the event of fire would be:

fire protection and procedural arrangements observed at the time of this

Slight Harm ⊠ N	∕loderate Harm □	Extreme Harm
-----------------	------------------	--------------

In this context, a definition of the above terms is as follows:

Slight harm Outbreak of fire unlikely to result in serious

injury or death of any occupant (other than an occupant sleeping in a room in which a fire

occurs).

Moderate harm Outbreak of fire could foreseeably result in

injury including serious injury) of one or more occupants, but it is unlikely to involve multiple

fatalities.

Extreme harm Significant potential for serious injury or

death of one or more occupants.

Accordingly, it is considered that the risk to life from fire at these premises is:

Trivial □	Tolerable ⊠	Moderate □	Substantial	Intolerable
i i i viai 🗀		woderate \square	Substantial \square	

Comments:

In conclusion, the likelihood of a fire is at a medium level of risk prior to the implementation of the action plan because of the normal fire hazards that have been highlighted within the risk assessment.

This includes flat entrance doors which should be upgraded when the door replacement programme commences. Combustible items should not be left on the means of escape routes, these should be sterile areas. Individual balconies should be cleared of any plastic screening (non-fire resistant) or other material(s) that would support fire growth & development. Flats 5 and 6. (Email sent to housing).

After considering the use of the premise and the occupants within the block, the consequences for life safety in the event of a fire would be slight harm.

A suitable risk-based control plan should involve effort and urgency that is proportional to risk. The following risk- based control plan is based on one that has been advocated for general health and safety risks:

Risk level	Action and timescale
Trivial	No action is required, and no detailed records need to be kept.
Tolerable	No major additional fire precautions required. However, there might be a need for reasonably practicable improvements that involve minor or limited cost.
Moderate	It is essential that efforts are made to reduce the risk. Risk reduction measures, which should take cost into account, should be implemented within a defined time period. Where moderate risk is associated with consequences that constitute extreme harm, further assessment might be required to establish more precisely the likelihood of harm as a basis for determining the priority for improved control measures.
Substantial	Considerable resources might have to be allocated to reduce the risk. If the premises are unoccupied, it should not be occupied until the risk has been reduced. If the premises are occupied, urgent action should be taken.
Intolerable	Premises (or relevant area) should not be occupied until the risk is reduced.

(Note that, although the purpose of this section is to place the fire risk in context, the above approach to fire risk assessment is subjective and for guidance only. All hazards and deficiencies identified in this report should be addressed by implementing all recommendations contained in the following action plan. The fire risk assessment should be reviewed regularly.)

2

People at Significant Risk of Fire

Persons at significant risk of fire does not just refer to those people with physical, sensory or mental health issues. It also includes those at risk due to the layout or features of the building such as inner rooms or deadend conditions. Persons may also be at risk due to remote or lone working.

The RR(FS)O requires that these people are identified in any fire risk assessment.

Sandwell Council takes the health, safety and wellbeing of its colleagues, contractors, residents and leaseholders seriously. It is our policy to exceed, where possible, the minimum health and safety requirements of the law.

Residents are responsible for letting us know whether they might need a Personal Emergency Evacuation Plan (PEEP). The Resident Engagement Officers (Fire Safety) will conduct an assessment visit upon request. Any risk-reduction measures that are found where a PEEP is necessary and completed will be documented and taken quickly.

With the consent of the resident, we will make a referral for West Midlands Fire Service to conduct a Safe and Well visit.

When a PEEP is in place, the relevant information will be kept in the secure Premise Information Box (High Rise Buildings only), which is set up to help WMFS in an emergency. The data is classified as level 1, which means it complies with the General Data Protection Regulations.

3

Contact Details

The Chief Executive of Sandwell Metropolitan Borough Council has ultimate responsibility for the site as the responsible person identified by the RR(FS)O 2005.

The Chief Executive has put a structure in place to support the management of the site.

This includes the role of Building Safety Manager who has duties as defined within the Regulatory Reform (Fire Safety) Order 2005.

The contact names to support the management of the site are as follows:

Chief Executive

Shokat Lal

Executive Director of Place

Alan Lunt

Assistant Director Building Compliance

Phil Deery

Fire Safety Manager

Tony Thompson

Team Lead Fire Safety

Jason Blewitt

Fire Risk Assessor(s)

Adrian Jones Anthony Smith Carl Hill Louis Conway

Resident Engagement Officer - Fire Safety

Abdul Monim Khan Lee Milo

Housing Office Manager

Rushpal Dhaliwal

Please note, the above details are correct at the time of the production of the risk assessment and may be subject to change.

Description of Premises

Flats 1-6, 7-12 & 13-18 Powell Place Great Bridge Tipton, DY4 7DU.

Description of the Property:

The communal, any workplace areas and the external envelope of the building are subject to the Regulatory Reform (Fire Safety) Order 2005 as confirmed by the Fire Safety Act 2021.

The enforcing authority is West Midlands Fire Service.

This low-rise block of flats constitutes three storeys (inclusive of the ground floor), each of the floors contain 2 dwellings. They were constructed circa 1959.

They are of traditional brick, concrete construction, double glazed UPVC window frames surmounted by a pitched roof.









The blocks have two entrances; a main entrance to the front elevation and a further exit located on the rear elevation. Both front and rear entrances have door entry system with a fob reader installed.









The building has a single staircase with access gained at the front elevation. There is a rear door which can be accessed by residents through a side gate using a suited key. The rear door is secured and controlled by an electronic fob.









There is access to the roof space from the second floor landing area.





The first & second floor flats have balconies to either the front or rear elevation of the building. (Photographs above).

There is a ground floor electrical cupboard that contains electrical equipment for the building.





Residents utilise an external waste point/rubbish collection point located at the rear of the premise.





The rear of the gardens is secured by a combination of wooden and metal fencing, there is an access gate fitted to enable refuse to be managed. The gate is secured by chain and suited padlock when not in use.





High/Low Rise	Low Rise
Number of Floors	3
Date of Construction	1959
Construction Type	Traditional Brick Cavity
Last Refurbished	Unknown
External Cladding	None
Number of Lifts	None
Number of Staircases	One
Automatic Smoke Ventilation to	None
communal area	
Fire Alarm System	No
Refuse Chute	No
Access to Roof Space	Loft Hatch second Floor.
Equipment on roof (e.g. mobile	No
phone station etc)	

Persons at Risk

Residents / Occupants of 6 flats per Block x three Blocks.

Visitors,

Sandwell MBC employees,

Contractors,

Service providers (e.g., meter readers, delivery people etc)

Statutory bodies (e.g., W.M.F.S, Police, and Ambulance)

Building Plan

A general plan showing the building location.



6

External envelope

Following the introduction of the Fire Safety Act 2021, consideration needs to be given to the external envelope of the building for any fire risk. This predominantly means the external wall construction including any insulation filler. It also includes balconies and any other fixtures as well as doors and windows.

Below is a breakdown of the materials used within the external envelope and, as part of the external wall system.

It is deemed that the combination and application of these materials presents an acceptable level of fire risk.

1) The external envelope of the premise is predominantly traditional brick, concrete construction, UPVC double glazed window frames surmounted by a pitched tiled roof.









2) Access is gained to all flats from the ground floor using the main access door leading to the staircase area.









3) There is no provision for off road car parking facilities for residents outside of the building.

4) Individual balconies should be cleared of any plastic screening (non-fire resistant) or other material(s) that would support fire growth & development. Flats 5 and 6. (Email sent to housing).



5) A waste area is provided for residents at the rear of these premises. This appeared to be well managed with no excess waste visible.





6) The rear gardens are secured by a combination of wooden and metal fencing which is locked at all times.



Means of Escape from Fire

1) The building has a staircase that provides the means of escape. All staircases are of adequate width (at least 850mm) and should be maintained clear to that width as a minimum.





- 2) The only communal door within the block are the final exit doors, these are fitted with automatic closing devices that are checked on a regular basis by caretaker teams as part of their daily checks. Defective closing devices are reported to an external contractor.
- 3) The final exit doors have door entry systems installed. These systems are designed to fail safe i.e., door unlocked in the event of a power failure. This prevents residents being locked in or out of the building.
- 4) Generally, the means of escape corridors/areas were clear. In one case there was a pushchair on the ground floor, this should be removed, and the areas maintained as sterile. (Email sent to Housing).
- 5) Communal areas should be kept free of flammable items. The communal areas should be checked on a regular basis by Caretaking / Cleaning teams and all items of rubbish removed.





- 6) There is also an out of hour's service that allows combustible items of furniture / rubbish to be removed.
- 7) Automatic smoke ventilation is not employed, landing windows are openable and can be used for mechanical/forced ventilation if necessary.





8) The means of escape are protected to prevent the spread of fire and smoke with a combination of nominal FD30s doors mainly consisting of timber front doors. Where applicable, timber flat entrance doors should be replaced when the fire door replacement programme commences.









9) No internal access to flats was gained during the fire risk assessment to ensure the doors have not been tampered with by residents etc.

The resident at flat number 1 provided information on the flat entrance door. Although this was a nominal timber door, there was no self-closer fitted. This should be rectified when the door replacement programme commences.

10) The electrical cupboard for the building is located on the ground floor, it opens onto the means of escape corridor. Combustible items should be removed from the cupboard.





8

Fire Detection and Alarm Systems

- 1) Early warning is limited to hard wired or battery smoke alarms within each of the resident's flats. The equipment is subjected to a cyclical test.
- 2) During the assessment, the assessor spoke with the resident at number 1 who confirmed that smoke alarms are installed in the Hallway, Living room & Kitchen.
 - The resident at number 10 confirmed that smoke alarms are installed in the Hallway, Living room & Kitchen.
- 3) Based on the sample of properties accessed during the fire risk assessment, the smoke alarms within resident's flats are installed to a minimum of LD2 Standard.

For information

LD1 all rooms except wet rooms.

LD2 all-risk rooms e.g., Living Room, Kitchens and Hallway.

LD3 Hallway only.

- 4) There is no effective means for detecting an outbreak of fire to communal areas. The reason for this is: -
 - I. Such systems may get vandalised.
 - II. False alarms would occur.
 - III. A Stay Put Unless policy is in place.

Emergency Lighting

1) Emergency lighting is provided throughout the communal landings/staircases. This is tested at frequent intervals and is compliant with BS 5266.



Compartmentation

The high degree of fire separation between flats and the common parts is achieved by making each flat a fire-resisting enclosure. This is known as compartmentation. A compartment is simply a part of a building bounded by walls and floors that will resist the passage of fire for a specified period of time. The fire resistance of this construction is such that, normally, a fire will burn itself out before spreading to other parts of the building.

- 1) The building is designed to provide as a minimum 1-hour vertical fire resistance and 1-hour horizontal fire resistance around flats. All flat entrance doors are 30-minute notional/nominal doors, including those in 1-hour rated walls.
- 2) There is access to the roof space from the second floor landing area. It should be noted that the roof void was not assessed at the time of the inspection. A date will be agreed where the Assessor will meet the trades team at the premise to carry out a survey of the Roof void.





- 3) The premises have sufficient compartmentation to limit the travel and effect of smoke and flame in event of a fire in communal areas due to the design of the building.
- 4) The fire stopping / compartmentation of the premises is subject to an annual inspection by the Fire Safety Rapid Response Team.
- 5) The building has sufficient passive controls that provide effective compartmentation to support a Stay Put -Unless policy. Therefore, residents are advised to remain in their flat unless the fire directly affects them or if they are advised to evacuate by the emergency services.


6) Generally, the means of escape is protected from flats with the use of nominal rated timber doors. These doors should be upgraded to FD30's when the door replacement programme commences.




7) There are store cupboard doors adjacent to flat entrance doors; generally, these doors appeared to provide adequate protection to the means of escape. There are no other communal doors to the blocks other than final exit doors.



8) A variety of methods / materials have been used to achieve firestopping, refer to table(s) below.

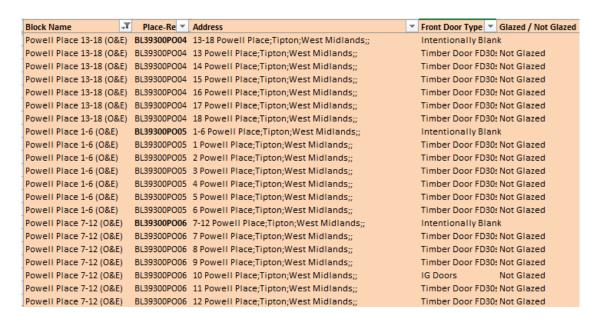


Fire Risk Assessment



Ī				Р	owe	II F	lac	e (1	3-1	8)					~		Lo		ise: ınal			√	14/06/2021							Mick Stevens									Glenn Stevens						,	
	П			Ele	ctri	cal				Г																																				
		ı	Fire :	Stop	ping	Mat	erial	S			ı	Fire	Stop	ping	Mat	erial	s			F	ire :	Stop	ping	Mat	erial	S			F	Fire S	Stop	ping	Mate	eriak	3			F	ire :	Stop	ping	Mate	eriak	S		
:	Supalux	Intu Batt	Intu Sponge	Intu AM Mastic	Graphite Filler	Intu Pads	Intu Pillows	Intu Wraps	Rockwool	Supalux	Into Batt	lntu Sponge	Intu AM Mastic	Graphite Filler	Intu Pads	Intu Pillows	Intu Wraps	Rockwool	Supalux	Into Batt	Intu Sponge	Intu AM Mastic	Graphite Filler	Intu Pads	Intu Pillows	Intu Wraps	Rockwool	Supalux	Intu Batt	Intu Sponge	Intu AM Mastic	Graphite Filler	Intu Pads	Intu Pillows	Intu Wraps	Rockwool	xnjedns	Into Batt	Intu Sponge	Intu AM Mastic	Graphite Filler	Intu Pads	Intu Pillows	Intu Wraps	Rockwool	Floor No
Ε	3																																													В
Ŀ	3			✓						L																																				G
L										乚																																				1
L	2									乚																																				2
L	3									乚																																				3
L	1									乚																																				4
L	5									乚																																				5
L	3																																													6
L	'																																													7
-	3																																													8
н)																																													9
-	0				Ш					┖																																				10
+	1				Ш					┖																																				11
-	2				Ш					┖									_																											12
-	3				Ш					┖									L																										_	13
₽	4				Ш					┖	\perp								L																										_	14
Ľ	5									乚									$ldsymbol{ldsymbol{ldsymbol{ldsymbol{eta}}}$								$oxed{oxed}$	L																		15
_	6				Щ		L,			乚				$oxed{oxed}$	L				$oxed{oxed}$			╙						$oxed{oxed}$									Щ		L,					Щ		16
	ommu efects	nal de	oors	free f	rom	`	/		nmu n def		indo	vs fre	e	\	/	Flat defe	doo	rs fre	e fro	m		,	/		nmu ked a					\	/		nmur ints s				om	`	/				eas fr nateri		V	′

9) All front doors appear to be nominal fire door rated FD 30's. Refer to the sheet below.



It is accepted that, in older blocks, fire doors, particularly flat entrance doors, do not meet current test standards for FD30S doors. However, these doors may still be acceptable if the doors remain in good condition, and they met the relevant standards at the time of construction of the block.

Fire Fighting Equipment

1) Currently, there is no fire-fighting equipment installed at these premises. The nearest Firefighting hydrant is located outside number 11 Providence Street or outside block 13 – 18 Powell Place.

Section 12

Fire Signage

- 1) Any communal fire doors display "Fire Door Keep Shut" where appropriate.
- 2) The fire escape routes are self-evident and therefore additional fire action notices are not required.
- 3) No smoking (Smoke Free England) signage is displayed at the front entrance to the premises.



Employee & Resident Training/Provision of Information

- 1) All Caretaking / Cleaning Employees have undertaken fire safety training. This includes use of bespoke 'Fire Safety in High / Low Rise Flatted Accommodation' Video.
- 2) All employees are encouraged to complete 'In the line of fire' training on an annual basis.
- Caretaking Teams are not currently trained in the effective use of fire extinguishers. Caretaking Teams are not expected to tackle fires in this area.
- 4) Employees within the Neighbourhoods Directorate assigned to undertake Fire Safety Inspections have received IFE approved training via West Midlands Fire Service.
- 5) Staff undertaking fire risk assessments are qualified to or working towards Level 4 Diploma in Fire Risk Assessment.
- 6) Fire safety information has been provided as part of tenancy pack. Information regarding the Stay Put Unless fire evacuation strategy is provided to tenants.





Sources of Ignition

- 1) Smoking is prohibited within any communal parts of the building in line with Smoke Free England legislation.
- 2) Hot working is not normally carried out. If essential maintenance requires the use of hot work processes, then corporate policies and procedures are to be followed.
- 3) The fixed electrical installation should be tested every 5 years, all electrical systems were in date of the 5-yearly inspection. The last 5-yearly inspection was carried out on 16/12/2021. It should be noted that not all electrical cupboards could be accessed.
- 4) Individual balconies should be cleared of any plastic (non-fire resistant) screening or other material(s) that would support fire growth & development.
- 5) Portable electrical equipment used as part of the Caretaking / Cleaning regime is subject to annual PAT Testing. This information is held by the Estate Services Manager Bryan Low.
- 6) Portable heaters are not allowed in any common parts of the premises.
- 7) Gas appliances and pipework (where installed) are subject to annual testing and certification. This cyclical contract is managed by the inhouse Gas Team.
- 8) As per tenancy agreements, flammable liquids or gas cylinders should not be stored on site.

Waste Control

- 1) Refuse containers are emptied at regular intervals.
- 2) 'Out of Hours' service in place to remove bulk items.

Control and Supervision of Contractors and Visitors

- Responsive Repairs service delivered by Sandwell MBC necessitates the production of an order via the computerised repairs system. Details of any known risks are documented on the repair order.
- 2) Owing to the nature of low-rise flatted accommodation it is difficult to manage/control individual contractors/utility companies.
- 3) Hot works are not permitted unless authorisation is given via the approved officer. The hot works procedure is to be followed.
- 4) Utility companies are not allowed to access any service cupboard or secure area. They must request and collect maintenance keys from the Investments office @ Roway Lane. This allows scrutiny of what is the scope of any works such as installation of tenant's broadband / phone line etc.
- 5) Where contractors are appointed to undertake major refurbishment works, Sandwell MBC Urban Design team will put control measures in place. Such Measures include:
 - a) Pre-Contract Meetings where contractor is made aware of all working arrangements and safe systems of work to be adopted. Issues covered in this meeting will include:
 - Health and Safety.
 - · Site security.
 - Safety of working and impact on children/school business.
 - Fire risk, if any.
 - Site Emergency plan.
 - b) Monthly Site Meetings to monitor, review and share any new information including any new risks.
 - c) Site monitored daily whilst work is in progress by Clerk of Works / Health and Safety Officers.
 - d) Final Contractor review on completion of works undertaken.

Arson Prevention

- 1) Regular checks are undertaken by Caretakers / Cleaning Team(s) 365 days per year which helps reduce the risk of arson.
- 2) Access to the flats is restricted by a door entry system.
- 3) There have been no reported fire incidents since the last FRA.

Storage Arrangements

- 1) Residents are instructed not to bring L.P.G cylinders into block. This information is contained within the tenants' handbook.
- 2) The tenancy conditions, Section 7 Condition 5.6 stipulates "If you live in a flat or maisonette, you, people living with you and any visitors to your property must not keep or use paraffin oil, petrol, bottled gas appliances or any other explosive, FLAMMABLE or dangerous material in the property. This restriction also applies to any storage facility situated in or attached to the block, which has been provided for your use."
- 3) No Flammable liquids stored on site by Caretakers / Cleaners.
- 4) All store cupboards are kept locked, it appears that store cupboard doors have been replaced.
- 5) As per tenancy agreements, flammable liquids or gas cylinders should not be stored on site.

Additional Control Measures. Fire Risk Assessment - Level 2 Action Plan

Significant Findings

olgriniodrit i iridirigo
Action Plan.
It is considered that the following recommendations should be implemented to reduce fire risk to, or maintain it at, the following level:
Trivial □ Tolerable ⊠
Definition of priorities (where applicable):
P1 Arrange and complete as urgent – Within 10 days.
P2 Arrange and complete within 1-3 Months of assessment date.
P3 Arrange and complete within 3-6 Months of assessment date.
P4 Arrange and complete exceeding 6 months under programmed work



Fire Risk Assessment Level 2 Action Plan



Name of Premises or Location: Flats 1-6, 7-12 & 13-18, Powell Place, Tipton

Date of Action Plan: 18/06/2024

Review Date: <Insert date>

Question/ Ref No	Required Action	Supporting photograph	Priority	Timescale and Person Responsible	Date Completed
07/10	Remove combustible items/paint tins from electrical cupboard.		P3	Caretakers 3-6 Months.	

When undertaking future improvement program(s), it is advised that the observations listed below should be given consideration (noting that the safety of the residents is not jeopardised by these, and all steps to reduce any known risks have been taken).

Observations

As part of any future upgrades or when the door replacement programme commences, replace timber flat entrance doors for FD 30s.

Individual balconies should be cleared of any plastic screening (non-fire resistant) or other material(s) that would support fire growth & development. Flats 5 and 6. (Email sent to housing).

Access to the roof space could not be gained at the time of the assesmsent. A future date will be agreed where the Assessor will meet the trades team at the premise to carry out a survey of the Roof void.





Signed

Adeiron Jowes	Fire Risk Assessor	Date: 18/06/2024
Bleunst	Quality Assurance Check	Date: 19/06/2024

Appendix 1

Significant Hazards on Site and Information to be Provided for the Fire Service

Name of property: Flats 1-6, 7-12 & 13-18, Powell Place, Tipton.

Updated:

Premise Manager: Tony Thompson. Tel. No.: 0121 569 2975

Hazard	Information/Comments
Asbestos	An asbestos survey has been undertaken of the communal areas. Survey held by Sandwell Housing (Derek Still Tel:- 0121 569 5077).

